



# Sanlorenzo SD 126

38.40m (125'11"ft) | Sanlorenzo | 2018

Luxury Yacht SANLORENZO SD126 Listed For Sale

SANLORENZO SD126 is a luxury 38.4m motor yacht delivered in 2018 by Sanlorenzo. She is currently listed for sale with Simpson Marine.

**Price** \$11,637,745 Details correct as of 04 Apr, 2024 FOR SALE

Cabins:	5	
Guests:	10	
Crew:	-	
Beam:	7.97m (26'1"ft)	
Draft:	2.23m (7'3"ft)	
Speed:	12.00 kts	
Built/Refit: 2018		
View online at		
http://www.superyachts.com/luxu		
yacht-for	-sale/sanlorenzo-sd-126-	
10001		





38.40m (125'11"ft) | 2018

### DESCRIPTION

The 2018 Sanlorenzo SD126 luxury motor yacht is presented in stunning condition with low engine hours.

She has been built to a very comprehensive specification with cruising in the tropics in mind. At 38.4m, she is extremely navigable and able to access many hidden coves and secluded bays for ultimate liveability at sea. Her tri deck layout gives the spacious feel of a much larger superyacht, as do her fantastic luxury features including two Jacuzzi deck pools.

The Sanlorenzo SD 126 is an absolute must see for anyone looking to buy a luxury motor yacht in great condition and quick delivery.

### ACCOMMODATION

The Sanlorenzo SD 126 features a clean and modern five cabin layout with master on main deck, four generous guest cabins and a saloon to rival much larger yachts.

#### COMMUNICATION WiFi


AUDIO & VISUAL EQUIPMENT Extensive audio-visual systems

TENDER & TOYS Details on application

AMENITIES Zero speed stabilisers Jacuzzi



38.40m (125'11"ft) | 2018











38.40m (125'11"ft) | 2018
















38.40m (125'11"ft) | 2018


















38.40m (125'11"ft) | 2018





## SIMPSON

38.40m (125'11"ft) | 2018





38.40m (125'11"ft) | 2018

## SPECIFICATIONS

### **Overview**

Name:	Sanlorenzo SD 126
Type:	Motor Yacht
Model:	Custom
Sub Type:	
Builder:	Sanlorenzo
Naval Architect:	Sanlorenzo
<b>Exterior Designers:</b>	Sanlorenzo
Interior Designer:	Paszkowski
Year:	2018
Flag:	-
MCA:	
Class:	-
Hull NB:	-
Hull Colour:	-

### Dimensions

Length Overall:	38.40m (125'11"ft)
Length at Waterline:	-
Beam:	7.97m (26'1"ft)
Draft (min):	-
Draft (max):	2.23m (7'3"ft)
Gross Tonnage:	-

### Accommodations

Guests:	10
Cabins Total:	5
Cabins:	-
Crew:	-

### Construction

Hull Configuration:	-
Hull Material:	GRP
Superstructure:	GRP
Deck Material:	-
Decks NB:	-

## Engine(s)

Total Power: Propulsion:

## **Performance & Capabilities**

- / -

\_

Max Speed:	16.00 kts
Cruising Speed:	12.00 kts
Range:	-
Fuel Capacity:	-
Water Capacity:	-

## Equipment

Generator:	-
Stabilizers:	-
Thrusters:	-
Amenities:	-

